

NEW MACHINES, ORIGINAL DNA

The first Cat® backhoe loader hit the road in 1985. The machine was co-developed by a team of designers in Illinois, U.S. and a manufacturing team in Desford, UK. The machines are still designed by experts to meet the needs of today's operators. Every model provides reliability, power and a top-quality operator environment to see you through the toughest projects. The latest backhoe loader range is crafted from 35 years of passion, expertise and experience.

THE NEW CAT® 434

TAKE CONTROL IN YOUR NEW BACKHOE LOADER



MORE CONTROL FOR YOU

- + SAVE FUEL SAVE UP TO 10% IN FUEL WITH THE NEW CAT C3.6 ENGINE, WHICH IS DESIGNED TO MEET THE LATEST EMISSIONS STANDARDS.
- + **PILOT CONTROLS** OPERATE IN COMFORT WITH THE OPTIONAL PILOT HOE CONTROLS GIVING MORE COMFORT AND CONTROL THAN EVER BEFORE.
- + **CHOOSE YOUR SETTINGS** USE THE DISPLAY SCREEN TO SET YOUR PERSONAL OPERATOR PREFERENCES, SO YOU CAN WORK AT A PACE THAT SUITS YOU, EVERY TIME.
- + **EASY TO OWN AND OPERATE** WITH MONTHLY PAYMENT OPTIONS, FUEL SAVINGS AND BEST-QUALITY PARTS AND ENGINEERING, IT'S EASIER AND MORE AFFORDABLE THAN EVER TO OWN AND OPERATE A CAT BACKHOE LOADER.



FLOW-SHARING **VALVES**

Actively manage the flow of oil between each function of the machine. When the operator demands multiple operations the machine responds, providing smooth, effortless operation.

VARIABLE DISPLACEMENT PISTON PUMP

A high capacity variable displacement piston pump allows for perfect matching of power and operator demand, providing power when it is needed whilst contributing to great fuel economy.

MORE LIFTING PERFORMANCE

The option of a larger boom cylinder is available on the 434 giving increased lifting performance against the standard boom cylinder. This option is available with either mechanical or pilot controls.



BACKHOE BUILT FOR THE TASK

HIGH-ROTATION LINKAGE

The Cat backhoe linkage provides an industry-leading 205 degrees of bucket rotation. This design helps with material retention when truck loading and with vertical wall-trenching. Improved performance and efficiency are achieved by the ability to do more with less movement.

EXCAVATOR-STYLE BOOM

Whether close-up truck loading or digging over obstacles, the iconic excavator-style boom tackles the toughest jobs with ease. Combine this versatility with powerful breakout forces, controllability, a powerful hydraulic system and the 434 is capable of high levels of productivity with minimum effort. The boom is a narrow design, ensuring maximum visibility to the attachment and ground.

CAT CUSHION SWING

The standard Cat Cushion Swing System smooths the backhoe swing function when returning to the trench. Operators will immediately appreciate being able to line up the bucket edge on the trench wall faster and with more control.

SIDE SHIFT FRAME

The Side Shift Frame has exterior lock clamps, with no disassembly needed when servicing. The frame is a solid design with E-Coat protection preventing material build up in the frame, reducing the risk of rust and increasing the life of the frame.

EXTENDIBLE STICK

The extendible stick comes as an option for applications where more versatility is needed. Increasing dig depth and reach capability by 922 mm reduces the amount of machine repositioning and therefore reducing site damage and increasing productivity. A sliding inner section design helps to ensure the wear pads remain as dirt free as possible, prolonging adjustment and replacement intervals. Auxiliary lines, for operating hydraulic attachments, have been routed so that they are protected from damage when working in the narrowest of trenches.

POWERED SIDE SHIFT (OPTIONAL)

Available as an option either from the factory or as a dealer fitted kit, the powered side shift solution provides a hydraulic service to allow the operator to easily position the backhoe across the full width of the Side Shift Frame. Ideal for use in areas with minimal space and utility applications such as gas, electrical, and telecoms.

POWER TRAIN

POWERFUL, PROVEN AND EFFICIENT

C3.6 ENGINE

The Cat C3.6 engine, which meets EU Stage V emission standards, reduces owning and operating costs while maintaining the same performance and power as the C4.4 engine. The aftertreatment is a compact, maintenance-free solution of DOC, SCR and DPF. The Cat C3.6 engine is a turbocharged in-line four-cylinder, four-stroke cycle with direct injection diesel engine. Cold starting capability down to –25°C comes as standard with a cold starting package option allowing the machine to start down to –47°C. This engine has a 12 volt starting motor with a 750 CCA maintenance-free battery. This engine gives up to 10% fuel savings, based upon application and machine setting, compared to the C4.4 engine.

POWER MANAGEMENT MODES

Three power management modes are available: Eco (Only when equipped with powershift/autoshift transmission), Standard and Standard Plus. Depending upon application or performance needs, the operator can select the mode that gives optimum results. Eco mode limits both pump flow and engine speed giving higher fuel saving benefits whereas Standard Plus gives maximum pump flow and engine speed, providing increased power and performance where needed.

TRANSMISSIONS

The 4-speed manual transmission is standard on the 434. A 4-speed powershift transmission is available as an optional upgrade. Improved operator comfort and reduced fatigue is achieved by operation through the directional control lever, rather than floor mounted lever, to shift gears. For those operators doing a lot of roading the autoshift transmission with lock-up torque convertor is an ideal option as it can give up to 15% fuel efficiency savings on the road whilst maintaining travel speed in hilly environments.

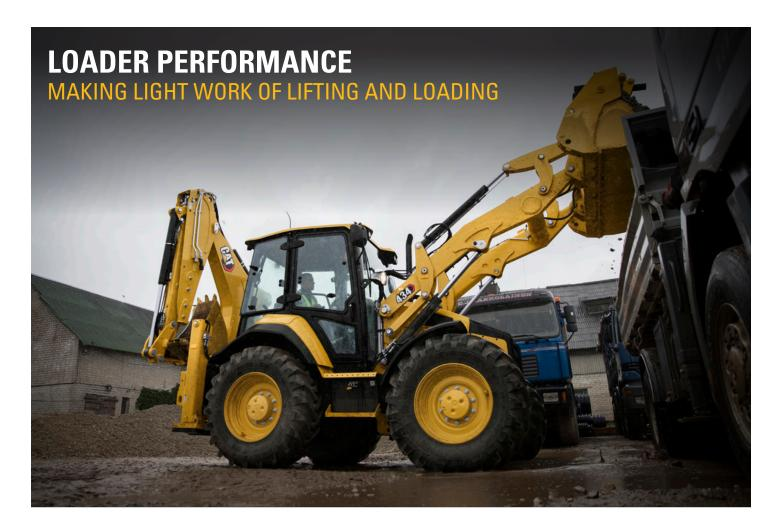
AXLES AND DIFFERENTIAL LOCK

Heavy duty axles and a 100% locking rear differential come as standard on Cat backhoe loaders. The axles provide high durability whilst providing superb traction on uneven surfaces. No daily greasing is required on the front axle helping to save both time and money, keeping owning and operating costs as low as possible. The Diff-lock improves performance by giving maximum traction in all conditions.

EQUAL SIZED TIRES

With four equal sized tires, this machine is capable of increased lifting performance. Better flotation makes an EST ideal for applications with poor ground conditions. The EST machines also offer all wheel steering to improve maneuverability around the job site.





PARALLEL LIFT

Parallel lift loader arms offer excellent forward visibility and self-leveling, ensuring excellent material retention throughout the lift and lower cycles.

RIDE CONTROL

This option offers loader suspension to improve operator comfort and productivity. When moving around the job site or transporting the machine on the road, ride control provides extra stability which creates an easier ride for the operator and helps material retention to improve operator efficiency.

RETURN TO DIG

Return to Dig allows the operator to return the bucket to a preset level, this is great for applications with repetitive work cycles especially when working with forks. When not required, for instance when grading with the loader bucket, Return to Dig can be turned off within the display screen.

IT QUICK COUPLER

This option is available from the factory or as a kit, providing the extra versatility needed when working in multiple applications. This coupler allows a quick and safe change between multiple attachments from the inside of the cab.

THE CLASS LEADING OPERATOR ENVIRONMENT JUST GOT BETTER

SET YOUR MACHINE PERFORMANCE TO INCREASE PRODUCTIVITY AND EFFICIENCY

LCD OPERATOR DISPLAY

The LCD operator display comes standard as a softkey display or can be upgraded to touchscreen. Through the interactive display you can get updates on machine diagnostics and upcoming service intervals, as well as being able to configure various performance parameters dependent on configuration. This helps to match machine performance to operator preference further increasing productivity and efficiency. Optional machine security system is embedded into the display screen helping to keep your Cat backhoe loader secure.



OPERATOR COMFORT

To reduce operator fatigue and increase efficiency, the air suspension seat comes as standard with switches and controls being ergonomically located within reach of the operator. Diff-Lock button, Transmission kickdown and auxiliary controls are all located on the loader control joystick giving power and control at the operator's fingertips. Great visibility allows the operator to get the job done in a safe and efficient manner.



HOE PILOT CONTROLS

Hoe Pilot controls are available as an option on the 434. These are mounted on fully adjustable pods that the operator can position to their preference. These controls increase operator comfort by having them located in the most ergonomic position as well as being easier and smoother to operate than the standard mechanical controls. The loader control will remain mechanical.



ATTACHMENTS

A WIDE RANGE OF CAT ATTACHMENTS ARE AVAILABLE TO MEET THE NEEDS OF YOUR JOB SITE APPLICATIONS.

Our attachments are engineered, balanced and tested to each Cat backhoe loader model, promising to minimize stress and optimize performance.

LOADER BUCKETS

General Purpose loader buckets are available as well as the hydraulically operated Multi-Purpose bucket.

OTHER AVAILABLE LOADER TOOLS INCLUDE:

- + BROOMS
- MATERIAL HANDLING ARMS
- + TRUSS BOOMS
- + FORKS
- + BLADES

EXCAVATING BUCKETS

Cat Attachments provide a range of buckets in various sizes. It is easy to find the correct bucket for the application with a range including:

- + STANDARD DUTY
- + HEAVY DUTY
- HIGH CAPACITY HD
- + DITCH CLEANING
- + CRIBBING
- + GRADING

OTHER AVAILABLE BACKHOE TOOLS INCLUDE:

- + COLD PLANERS
- + HAMMERS
- + AUGERS
- + VIBRATORY COMPACTION PLATES
- + RIPPER

BACKHOE QUICK COUPLER

Manual or hydraulic backhoe couplers make rear tool exchange quick, easy and safe. Cat dual-lock couplers have a self-adjusting wedge design to ensure a tight fit. They also feature a safety lock which automatically engages.





EASY TO OPERATE EASY TO MAINTAIN

DAILY SERVICE POINTS

Caterpillar understands that the easier a task is the more likely it is to be done. We have ensured that servicing the Cat backhoe loader is as simple as it can be. All daily fluid check points and are easy to access from a large service platform.

HINGED COOLING PACK

The hood opens to reveal the engine and a unique Cat designed hinged cooling pack. The air conditioning pack lifts up and the radiator tilts forward with no tooling required, giving easy access for debris removal whether you are in the workshop or on a job site, keeping optimal cooling performance.

WEAR PAD ADJUSTMENTS

The Extendible Stick (E-Stick) is designed to be self-lubricating, to minimize the need for operator interaction. The stabilizers and E-Stick all have easily adjustable wear pads that require no disassembly. When wear pad adjustments are necessary, the adjustment bolts are easy to access, taking minutes to complete.

CAT FILTERS

All Cat filters are vertically mounted for spill free servicing and reduced oil contamination. These low micron filters remove microscopic particles from the oil, keeping the engine, transmission and hydraulic system running smoothly for years.

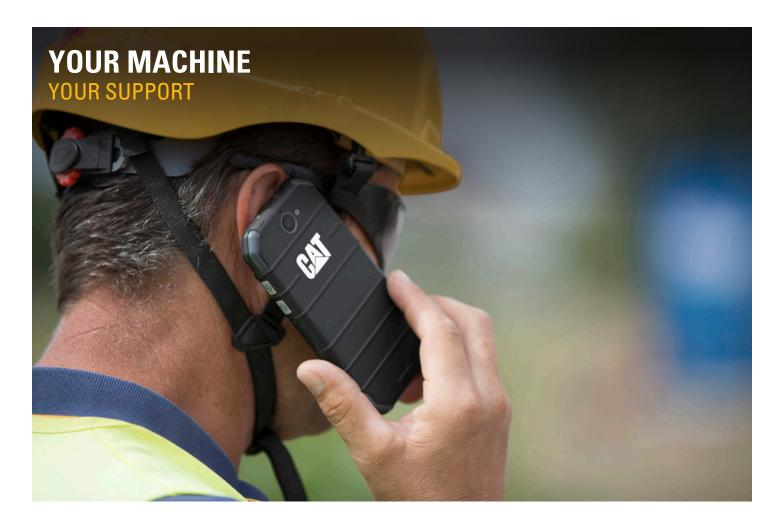
A-PIN GREASING

A-Pin grease point has been relocated to give ground level access without needing access to the engine bay, reducing time spent maintaining the machine.

BATTERY/STORAGE BOX

The batteries and battery disconnect switch are conveniently located in the external right hand side lockable storage box for easy access. The box also leaves sufficient space to be able to store grease gun, spanner, etc.





MACHINE SELECTION

Your dealer can help you with your machine purchase decision, based on your requirements and help keep operating costs to a minimum. Is the machine you have in mind exactly the best for your job, or could there be a more suitable solution?

CUSTOMER VALUE AGREEMENTS (CVA'S)

Your Cat dealer can offer a comprehensive range of CVA's which can be individually tailored to suit your requirements. Dealers can offer a range of options from a full preventative maintenance with $S \cdot O \cdot S^{\text{SM}}$ package to a parts only CVA. Protect your valuable investment and know exactly what your monthly payments will be to help you run your business.

EQUIPMENT PROTECTION PLAN (EPP)

You count on your Cat machines to get the job done, day in and day out. Choose a protection plan that's just as dependable and long-lasting. EPP offers the only coverage designed specifically for new Cat equipment – giving you the highest level of repair cost protection available. Talk to your dealer today to find out what EPP solution is the best for you!

FINANCE

Have you explored the range of options available from your dealer to finance your machine? They can offer a selection of attractive packages tailored to suit your every requirement.

TRAINING AND SUPPORT

Speak to your dealer about any additional support you may need. They can give you the latest in operating techniques to minimize wear and tear, maximize productivity, lower owning and operating costs and help you make the most of the fantastic features offered on the Cat backhoe loaders.

See cat.com for complete specifications.

ENGINE – EU STAGE V	(STANDARD)
Engine	C3.6 74.4 kW Electronic Turbo Intercooled
Ratings at 2,200 rpm	
Gross Power SAE J1995:2014	76 kW/103 hp
Engine Power ISO 14396:2002	74 kW/101 hp
Net Power Rating @ 2,200 rpm	
SAE J1349:2011	68 kW/92 hp
ISO 9249:2007	68 kW/92 hp
Torque Rise (net)	48% @ 1,500 rpm
Net Torque – SAE J1349	436 N·m
Bore	98 mm
Stroke	120 mm
Displacement	3.6 L
 Net power advertised is the power available at the flywheel when the engine is equipped with fan, air cleaner, muffler and alternator. 	

- No derating required up to 3048 m altitude. Auto derate protects hydraulic and transmission systems.
- Meets EU Stage V emission standards.
- Advertised power is tested per the specified standard in effect at the time of manufacture.

	TRANS	MISSION	
Travel speeds of 440/80-28 rear ti		ull throttle, when eq	uipped with
	STANDARD SHIFT TRANSMISSION (STANDARD)	POWERSHIFT TRANSMISSION (OPTIONAL)	AUTOSHIFT TRANSMISSION AND AUTOSHIFT TRANSMISSION WITH LOCK UP TORQUE CONVERTER (OPTIONAL)
Forward			
1st	6 km/h	6 km/h	6 km/h
2nd	9 km/h	10 km/h	10 km/h
3rd	21 km/h	20 km/h	12 km/h
4th	40 km/h	40 km/h	20 km/h
5th	_	_	27 km/h
6th	_	_	40 km/h
Reverse			
1st	6 km/h	6 km/h	6 km/h
2nd	9 km/h	12 km/h	12 km/h
3rd	21 km/h	27 km/h	27 km/h
4th	40 km/h	_	_

	AXLE RATINGS	
Front Axle		
Static		22 964 kg
Dynamic		9186 kg
Rear Axle		
Static		22 964 kg
Dynamic		9186 kg

Бупанне	9100 Kg
WEIGHTS*	
Operating Weight*	9170 kg
Operating Weight (maximum) (ROPS capacity)	11 500 kg
Cab, ROPS/FOPS	Standard
Auto-Shift Transmission	109 kg
Ride Control	15 kg
Air Conditioning	32 kg
MP Bucket (1.15 m³)	
with Fold-over Forks	975 kg
without Fold-over Forks	776 kg
Extendible Stick (excludes front counterweight)	203 kg
Counterweights	
Base	115 kg
Maximum	115 kg
Minimum Counterweight Recommendations – Standar	rd Stick
Loader Bucket	
GP	0 kg
MP	0 kg
Minimum Counterweight Recommendations – Extendi	ble Stick
Loader Bucket	
GP	0 kg
MP	0 kg
Total Gross Weight Not to Exceed	11 500 kg
*Machine Configuration – HRC 74.5 kW engine; standa standard cab with A/C; AWD standard shift transmissi loader bucket; 600 mm standard duty hoe bucket; 440/ counterweight; 80 kg operator; full fuel tank.	ion; 1.15 m³ MP

(continued on next page)

See cat.com for complete specifications.

HYDRAULIC	SYSTEM
Туре	Closed Center
Pump Type	Variable-Flow, Axial Piston
Pump Capacity @ 2,200 rpm	160 L/min
System Pressure	
Backhoe	250 bar
Loader	250 bar

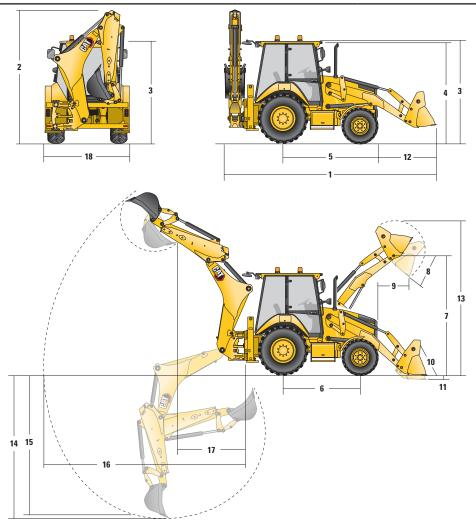
STEERING	
Туре	Front Wheel
Power Steering	Hydrostatic
AWD Cylinder, One (1) Double-acting	
Bore	85 mm
Stroke	117 mm
Rod Diameter	42 mm
Turning Circle (28" Tires)	
AWD (inner wheel not braked)	
Outside Front Wheels	9.8 m
Outside Widest Loader Bucket	12.6 m

SERVICE REFILL CAPACITIES	
Cooling System with A/C	17.5 L
Fuel Tank	160 L
Engine Oil with Filter	9 L
Diesel Exhaust Fluid	19 L
Transmission (Standard Shift)	18 L
Transmission (Powershift/Autoshift)	19 L
Rear Axle	16 L
Planetaries	1.7 L
Front Axle	14 L
Planetaries	1.7 L
Hydraulic System	95 L
Hydraulic Tank	42 L

(continued on next page)

See cat.com for complete specifications.

MACHINE DIMENSIONS



1.15 m³ Buckets

	GP – 1.15 m³	MP – 1.15 m ³	MP with Forks – 1.15 m ³
1 Overall Length in Roading Position	5852 mm	5840 mm	5840 mm
Overall Transportation Length	5921 mm	5900 mm	5877 mm
2 Overall Transportation Height	3780 mm	3780 mm	3780 mm
Overall Width	2322 mm	2322 mm	2322 mm
3 Height to Top of Cab/Canopy	2875 mm	2875 mm	2875 mm
4 Height to Top of Exhaust Stack	2783 mm	2783 mm	2783 mm
5 Rear Axle Centerline to Front Grill	2795 mm	2795 mm	2795 mm
6 Wheelbase AWD	2235 mm	2235 mm	2235 mm

Dimensions and performance specifications shown are for machines equipped with 440/80R24 tires, standard cab, standard stick with 600 mm standard duty bucket, no counterweight, 1.15m³ MP loader bucket and standard equipment unless otherwise specified.

See cat.com for complete specifications.

LOADER BUCKET DIMENSIONS AND PERFORMANCE			
		1.15 m³ Buckets	
	GP – 1.15 m ³	MP – 1.15 m ³	MP with Forks – 1.15 m ³
Capacity (SAE rated)	1.15 m³	1.15 m³	1.15 m³
Width	2434 mm	2434 mm	2434 mm
Lift Capacity at Maximum Height	4626 kg	4303 kg	4118 kg
Lift Breakout Force	60 977 N	58 278 N	56 714 N
Tilt Breakout Force	63 092 N	63 334 N	62 809 N
Tipping Load at Breakout Point	6858 kg	6669 kg	6579 kg
7 Maximum Hinge Pin Height	3518 mm	3518 mm	3518 mm
8 Dump Angle at Full Height	45°	45°	45°
Dump Height at Maximum Angle	2745 mm	2760 mm	2779 mm
9 Dump Reach at Maximum Angle	923 mm	908 mm	907 mm
10 Maximum Bucket Rollback at Ground Level	44°	44°	44°
11 Digging Depth	154 mm	153 mm	142 mm
Maximum Grading Angle	109°	110°	110°
12 Grill to Bucket Cutting Edge, Carry Position	1491 mm	1479 mm	1459 mm
13 Maximum Operating Height	4397 mm	4463 mm	4463 mm
Weight (does not include teeth)	448 kg	776 kg	975 kg

BACKHOE DIMENSIONS AND PERFORMANCE			
	Standard Stick – 4.3 m	E-Stick Retracted – 4.3 m	E-Stick Extended – 4.3 m
14 Digging Depth, SAE Maximum	4349 mm	4353 mm	5330 mm
Digging Depth, Manufacturer's Maximum	4827 mm	4832 mm	5748 mm
15 Digging Depth, 2400 mm Flat Bottom	3974 mm	3978 mm	5040 mm
Digging Depth, 600 mm Flat Bottom	4306 mm	4309 mm	5296 mm
Digging Depth, 600 mm Flat Bottom, Manufacturer's	4817 mm	4822 mm	5746 mm
Reach from Rear Axle Centerline at Ground Line	6745 mm	6750 mm	7676 mm
16 Reach from Swing Pivot at Ground Line	5655 mm	5660 mm	6586 mm
Maximum Operating Height	5578 mm	5577 mm	6145 mm
Loading Height	3909 mm	3920 mm	4487 mm
17 Loading Reach	1808 mm	1758 mm	2641 mm
Swing Arc	180°	180°	180°
Bucket Rotation	205°	205°	205°
18 Stabilizer Overall Width	2352 mm	2352 mm	2352 mm
Bucket Dig Force	63 433 N	63 404 N	63 404 N
Stick Dig Force	36 168 N	36 818 N	26 879 N

STANDARD & OPTIONAL EQUIPMENT

Standard and optional equipment may vary. Consult your Cat dealer for details.

Cab, Standard Cab, Deluxe TIRES/STEERING/BRAKES All Wheel Drive All Wheel Steer 100% Differential Lock Hydraulic Boosted Brakes Tires 24 inch Tires 28 inch ENGINE/TRANSMISSION ENGINE/T	CAB ROPS AND FOPS	STANDARD	OPTIONAL
TIRES/STEERING/BRAKES All Wheel Drive All Wheel Steer 100% Differential Lock Hydraulic Boosted Brakes Tires 24 inch Tires 28 inch ENGINE/TRANSMISSION ENGINE/TRANSMISSION ENGINE/TRANSMISSION Engine, C3.6 74.4 kW Battery, 750 CCA, Standard Battery, 750 CCA, Heavy Duty Hinged Radiator Pack Auto Idle Eco Mode Standard Mode Standard + Mode Engine Block Heater Transmission, Four Speed Standard Shift Transmission, Four Speed Powershift Transmission, Six Speed Autoshift Transmission, Six Speed Autoshift with Lock-Up Torque Converter CONTROLS CONTR	Cab, Standard	•	
All Wheel Drive All Wheel Steer 100% Differential Lock Hydraulic Boosted Brakes Tires 24 inch Tires 28 inch ENGINE/TRANSMISSION Engine, C3.6 74.4 kW Battery, 750 CCA, Standard Battery, 750 CCA, Heavy Duty Hinged Radiator Pack Auto Idle Eco Mode Standard Hode Engine Block Heater Transmission, Four Speed Standard Shift Transmission, Four Speed Autoshift Transmission, Six Speed Autoshift With Lock-Up Torque Converter CONTROLS Controls, Mechanical Levers Controls, Pilot Hoe Joysticks Pattern Selector (ISO/SAE) Power Steering, Hydrostatic Display Screen, Soft Key Display Screen, Touchscreen Product Link, Dual Mode (cellular and satellite) Reversing Alarm Beacon, Rotating ELECTRICAL Brandard Hode Controls, Rectanical Levers Product Link, Dual Mode (cellular and satellite) Reversing Alarm Beacon, Rotating Estabilizer Alarm Beacon, Rotating	Cab, Deluxe		•
All Wheel Steer 100% Differential Lock Hydraulic Boosted Brakes Tires 24 inch Tires 28 inch ENGINE/TRANSMISSION ENGINE/TRANSMISSION Engine, C3.6 74.4 kW Battery, 750 CCA, Standard Battery, 750 CCA, Heavy Duty Hinged Radiator Pack Auto Idle Eco Mode Standard Mode Standard + Mode Engine Block Heater Transmission Neutralizer Transmission, Four Speed Standard Shift Transmission, Four Speed Autoshift Transmission, Six Speed Autoshift with Lock-Up Torque Converter CONTROLS Controls, Mechanical Levers Controls, Pilot Hoe Joysticks Pattern Selector (ISO/SAE) Power Steering, Hydrostatic ELECTRICAL Display Screen, Soft Key Display Screen, Touchscreen Product Link, Dual Mode (cellular and satellite) Reversing Alarm Beacon, Rotating • STANDARD OPTIONAL STANDARD OPTIONAL **Controls, Mechanical Levers **Controls, Mechanical Levers **Controls, Mechanical Levers **Controls, Mechanical Levers **Controls, Pilot Hoe Joysticks **Controls, Pilot Hoe	TIRES/STEERING/BRAKES	STANDARD	OPTIONAL
100% Differential Lock Hydraulic Boosted Brakes Tires 24 inch Tires 28 inch ENGINE/TRANSMISSION Engine, C3.6 74.4 kW Battery, 750 CCA, Standard Battery, 750 CCA, Heavy Duty Hinged Radiator Pack Auto Idle Eco Mode Standard Mode Standard + Mode Engine Block Heater Transmission Neutralizer Transmission, Four Speed Standard Shift Transmission, Six Speed Autoshift Transmission, Six Speed Autoshift With Lock-Up Torque Converter CONTROLS Controls, Mechanical Levers Controls, Pilot Hoe Joysticks Pattern Selector (ISO/SAE) Power Steering, Hydrostatic ELECTRICAL Display Screen, Soft Key Display Screen, Touchscreen Product Link, Dual Mode (cellular and satellite) Reversing Alarm Stabilizer Alarm Beacon, Rotating • **Controls Poption Autoshift **Controls Poption Au	All Wheel Drive	•	
Tires 24 inch Tires 28 inch ENGINE/TRANSMISSION Engine, C3.6 74.4 kW Battery, 750 CCA, Standard Battery, 750 CCA, Heavy Duty Hinged Radiator Pack Auto Idle Eco Mode Standard Mode Standard + Mode Engine Block Heater Transmission Neutralizer Transmission, Four Speed Standard Shift Transmission, Four Speed Autoshift Transmission, Six Speed Autoshift Transmission, Six Speed Autoshift With Lock-Up Torque Converter CONTROLS Controls, Mechanical Levers Controls, Pilot Hoe Joysticks Pattern Selector (ISO/SAE) Power Steering, Hydrostatic ELECTRICAL Display Screen, Touchscreen Product Link, Dual Mode (cellular Product Link, Dual Mode (cellular and satellite) Reversing Alarm Etabilizer Alarm Beacon, Rotating	All Wheel Steer	•	
Tires 24 inch Tires 28 inch ENGINE/TRANSMISSION Engine, C3.6 74.4 kW Battery, 750 CCA, Standard Battery, 750 CCA, Heavy Duty Hinged Radiator Pack Auto Idle Eco Mode Standard Mode Standard Hode Engine Block Heater Transmission Neutralizer Transmission, Four Speed Standard Shift Transmission, Four Speed Autoshift Transmission, Six Speed Autoshift Transmission, Six Speed Autoshift With Lock-Up Torque Converter CONTROLS CONT	100% Differential Lock	•	
Tires 28 inch ENGINE/TRANSMISSION Engine, C3.6 74.4 kW Battery, 750 CCA, Standard Battery, 750 CCA, Heavy Duty Hinged Radiator Pack Auto Idle Eco Mode Standard Mode Standard + Mode Engine Block Heater Transmission Neutralizer Transmission, Four Speed Standard Shift Transmission, Four Speed Powershift Transmission, Six Speed Autoshift with Lock-Up Torque Converter CONTROLS STANDARD CONTROLS CONTROLS CONTROLS CONTROLS CONTROLS STANDARD OPTIONAL CONTROLS Pattern Selector (ISO/SAE) Power Steering, Hydrostatic ELECTRICAL Display Screen, Touchscreen Product Link, Dual Mode (cellular Product Link, Dual Mode (cellular and satellite) Reversing Alarm Stabilizer Alarm Beacon, Rotating	Hydraulic Boosted Brakes	•	
ENGINE/TRANSMISSION Engine, C3.6 74.4 kW Battery, 750 CCA, Standard Battery, 750 CCA, Heavy Duty Hinged Radiator Pack Auto Idle Eco Mode Standard Mode Standard + Mode Engine Block Heater Transmission Neutralizer Transmission, Four Speed Standard Shift Transmission, Four Speed Powershift Transmission, Six Speed Autoshift Transmission, Six Speed Autoshift Transmission, Six Speed Autoshift With Lock-Up Torque Converter CONTROLS Controls, Mechanical Levers Controls, Pilot Hoe Joysticks Pattern Selector (ISO/SAE) Power Steering, Hydrostatic ELECTRICAL Display Screen, Soft Key Display Screen, Soft Key Display Screen, Touchscreen Product Link, Dual Mode (cellular and satellite) Reversing Alarm Eacon, Rotating e EVALUATION OPTIONAL STANDARD OPTIONAL OPTIONAL STANDARD OPTIONAL OPTIONAL OPTIONAL OPTIONAL OPTIONAL ELECTRICAL STANDARD OPTIONAL	Tires 24 inch	•	
Engine, C3.6 74.4 kW Battery, 750 CCA, Standard Battery, 750 CCA, Heavy Duty Hinged Radiator Pack Auto Idle Eco Mode Standard Mode Standard + Mode Engine Block Heater Transmission Neutralizer Transmission, Four Speed Standard Shift Transmission, Four Speed Powershift Transmission, Six Speed Autoshift Transmission, Six Speed Autoshift with Lock-Up Torque Converter CONTROLS Controls, Mechanical Levers Controls, Pilot Hoe Joysticks Pattern Selector (ISO/SAE) Power Steering, Hydrostatic ELECTRICAL Display Screen, Soft Key Display Screen, Touchscreen Product Link, Dual Mode (cellular and satellite) Reversing Alarm Stabilizer Alarm Beacon, Rotating	Tires 28 inch		•
Engine, C3.6 74.4 kW Battery, 750 CCA, Standard Battery, 750 CCA, Heavy Duty Hinged Radiator Pack Auto Idle Eco Mode Standard Mode Standard + Mode Engine Block Heater Transmission Neutralizer Transmission, Four Speed Standard Shift Transmission, Four Speed Powershift Transmission, Six Speed Autoshift Transmission, Six Speed Autoshift with Lock-Up Torque Converter CONTROLS Controls, Mechanical Levers Controls, Pilot Hoe Joysticks Pattern Selector (ISO/SAE) Power Steering, Hydrostatic ELECTRICAL Display Screen, Soft Key Display Screen, Touchscreen Product Link, Dual Mode (cellular and satellite) Reversing Alarm Stabilizer Alarm Beacon, Rotating	FNGINF/TRANSMISSION	STANDARD	ΩΡΤΙΩΝΔΙ
Battery, 750 CCA, Standard Battery, 750 CCA, Heavy Duty Hinged Radiator Pack Auto Idle Eco Mode Standard Mode Standard + Mode Engine Block Heater Transmission Neutralizer Transmission, Four Speed Standard Shift Transmission, Four Speed Powershift Transmission, Six Speed Autoshift Transmission, Six Speed Autoshift With Lock-Up Torque Converter CONTROLS STANDARD OPTIONAL Controls, Mechanical Levers Controls, Pilot Hoe Joysticks Pattern Selector (ISO/SAE) Power Steering, Hydrostatic ELECTRICAL Display Screen, Touchscreen Product Link Cellular Product Link, Dual Mode (cellular and satellite) Reversing Alarm Stabilizer Alarm Beacon, Rotating		•	OI HORAL
Battery, 750 CCA, Heavy Duty Hinged Radiator Pack Auto Idle Eco Mode Standard Mode Standard + Mode Engine Block Heater Transmission Neutralizer Transmission, Four Speed Standard Shift Transmission, Four Speed Powershift Transmission, Six Speed Autoshift Transmission, Six Speed Autoshift Transmission, Six Speed Autoshift with Lock-Up Torque Converter CONTROLS STANDARD OPTIONAL Controls, Mechanical Levers Controls, Pilot Hoe Joysticks Pattern Selector (ISO/SAE) Power Steering, Hydrostatic ELECTRICAL Display Screen, Soft Key Display Screen, Touchscreen Product Link Cellular Product Link Cellular Product Link, Dual Mode (cellular and satellite) Reversing Alarm Stabilizer Alarm Beacon, Rotating		•	
Hinged Radiator Pack Auto Idle Eco Mode Standard Mode Standard + Mode Engine Block Heater Transmission Neutralizer Transmission, Four Speed Standard Shift Transmission, Four Speed Powershift Transmission, Six Speed Autoshift Transmission, Six Speed Autoshift With Lock-Up Torque Converter CONTROLS STANDARD OPTIONAL Controls, Mechanical Levers Controls, Pilot Hoe Joysticks Pattern Selector (ISO/SAE) Power Steering, Hydrostatic ELECTRICAL Display Screen, Touchscreen Product Link Cellular Product Link, Dual Mode (cellular and satellite) Reversing Alarm Stabilizer Alarm Beacon, Rotating			
Auto Idle Eco Mode Standard Mode Standard + Mode Engine Block Heater Transmission Neutralizer Transmission, Four Speed Standard Shift Transmission, Four Speed Powershift Transmission, Six Speed Autoshift Transmission, Six Speed Autoshift Transmission, Six Speed Autoshift with Lock-Up Torque Converter CONTROLS STANDARD OPTIONAL Controls, Mechanical Levers Controls, Pilot Hoe Joysticks Pattern Selector (ISO/SAE) Power Steering, Hydrostatic ELECTRICAL Display Screen, Soft Key Display Screen, Touchscreen Product Link Cellular Product Link, Dual Mode (cellular and satellite) Reversing Alarm Stabilizer Alarm Beacon, Rotating		•	-
Eco Mode Standard Mode Standard + Mode Engine Block Heater Transmission Neutralizer Transmission, Four Speed Standard Shift Transmission, Four Speed Powershift Transmission, Six Speed Autoshift Transmission, Six Speed Autoshift With Lock-Up Torque Converter CONTROLS STANDARD OPTIONAL Controls, Mechanical Levers Controls, Pilot Hoe Joysticks Pattern Selector (ISO/SAE) Power Steering, Hydrostatic ELECTRICAL Display Screen, Soft Key Display Screen, Touchscreen Product Link Cellular Product Link, Dual Mode (cellular and satellite) Reversing Alarm Stabilizer Alarm Beacon, Rotating			
Standard Mode Standard + Mode Engine Block Heater Transmission Neutralizer Transmission, Four Speed Standard Shift Transmission, Four Speed Powershift Transmission, Six Speed Autoshift Transmission, Six Speed Autoshift with Lock-Up Torque Converter CONTROLS STANDARD OPTIONAL Controls, Mechanical Levers Controls, Pilot Hoe Joysticks Pattern Selector (ISO/SAE) Power Steering, Hydrostatic ELECTRICAL Display Screen, Soft Key Display Screen, Touchscreen Product Link Cellular Product Link, Dual Mode (cellular and satellite) Reversing Alarm Stabilizer Alarm Beacon, Rotating			•
Standard + Mode Engine Block Heater Transmission Neutralizer Transmission, Four Speed Standard Shift Transmission, Four Speed Powershift Transmission, Six Speed Autoshift Transmission, Six Speed Autoshift with Lock-Up Torque Converter CONTROLS STANDARD OPTIONAL Controls, Mechanical Levers Controls, Pilot Hoe Joysticks Pattern Selector (ISO/SAE) Power Steering, Hydrostatic ELECTRICAL Display Screen, Soft Key Display Screen, Touchscreen Product Link Cellular Product Link Cellular Product Link, Dual Mode (cellular and satellite) Reversing Alarm Stabilizer Alarm Beacon, Rotating		•	
Engine Block Heater Transmission Neutralizer Transmission, Four Speed Standard Shift Transmission, Four Speed Powershift Transmission, Six Speed Autoshift Transmission, Six Speed Autoshift with Lock-Up Torque Converter CONTROLS STANDARD OPTIONAL Controls, Mechanical Levers Controls, Pilot Hoe Joysticks Pattern Selector (ISO/SAE) Power Steering, Hydrostatic ELECTRICAL Display Screen, Soft Key Display Screen, Touchscreen Product Link Cellular Product Link Cellular Product Link, Dual Mode (cellular and satellite) Reversing Alarm Stabilizer Alarm Beacon, Rotating			•
Transmission Neutralizer Transmission, Four Speed Standard Shift Transmission, Four Speed Powershift Transmission, Six Speed Autoshift Transmission, Six Speed Autoshift With Lock-Up Torque Converter CONTROLS STANDARD OPTIONAL Controls, Mechanical Levers Controls, Pilot Hoe Joysticks Pattern Selector (ISO/SAE) Power Steering, Hydrostatic ELECTRICAL Display Screen, Soft Key Display Screen, Touchscreen Product Link Cellular Product Link Cellular Product Link, Dual Mode (cellular and satellite) Reversing Alarm Stabilizer Alarm Beacon, Rotating			•
Transmission, Four Speed Standard Shift Transmission, Four Speed Powershift Transmission, Six Speed Autoshift Transmission, Six Speed Autoshift with Lock-Up Torque Converter CONTROLS STANDARD OPTIONAL Controls, Mechanical Levers Controls, Pilot Hoe Joysticks Pattern Selector (ISO/SAE) Power Steering, Hydrostatic ELECTRICAL Display Screen, Soft Key Display Screen, Touchscreen Product Link Cellular Product Link, Dual Mode (cellular and satellite) Reversing Alarm Stabilizer Alarm Beacon, Rotating	· ·	•	
Transmission, Four Speed Powershift Transmission, Six Speed Autoshift Transmission, Six Speed Autoshift with Lock-Up Torque Converter CONTROLS STANDARD OPTIONAL Controls, Mechanical Levers Controls, Pilot Hoe Joysticks Pattern Selector (ISO/SAE) Power Steering, Hydrostatic ELECTRICAL Display Screen, Soft Key Display Screen, Touchscreen Product Link Cellular Product Link, Dual Mode (cellular and satellite) Reversing Alarm Stabilizer Alarm Beacon, Rotating		•	
Transmission, Six Speed Autoshift Transmission, Six Speed Autoshift with Lock-Up Torque Converter CONTROLS STANDARD OPTIONAL Controls, Mechanical Levers Controls, Pilot Hoe Joysticks Pattern Selector (ISO/SAE) Power Steering, Hydrostatic ELECTRICAL Display Screen, Soft Key Display Screen, Touchscreen Product Link Cellular Product Link, Dual Mode (cellular and satellite) Reversing Alarm Stabilizer Alarm Beacon, Rotating			•
Transmission, Six Speed Autoshift with Lock-Up Torque Converter CONTROLS STANDARD OPTIONAL Controls, Mechanical Levers Controls, Pilot Hoe Joysticks Pattern Selector (ISO/SAE) Power Steering, Hydrostatic ELECTRICAL Display Screen, Soft Key Display Screen, Touchscreen Product Link Cellular Product Link, Dual Mode (cellular and satellite) Reversing Alarm Stabilizer Alarm Beacon, Rotating	•		•
with Lock-Up Torque Converter CONTROLS STANDARD OPTIONAL Controls, Mechanical Levers Controls, Pilot Hoe Joysticks Pattern Selector (ISO/SAE) Power Steering, Hydrostatic ELECTRICAL Display Screen, Soft Key Display Screen, Touchscreen Product Link Cellular Product Link, Dual Mode (cellular and satellite) Reversing Alarm Stabilizer Alarm Beacon, Rotating OPTIONAL • **TANDARD OPTIONAL • **OPTIONAL • *	·		•
Controls, Mechanical Levers Controls, Pilot Hoe Joysticks Pattern Selector (ISO/SAE) Power Steering, Hydrostatic ELECTRICAL Display Screen, Soft Key Display Screen, Touchscreen Product Link Cellular Product Link, Dual Mode (cellular and satellite) Reversing Alarm Stabilizer Alarm Beacon, Rotating			
Controls, Pilot Hoe Joysticks Pattern Selector (ISO/SAE) Power Steering, Hydrostatic ELECTRICAL Display Screen, Soft Key Display Screen, Touchscreen Product Link Cellular Product Link, Dual Mode (cellular and satellite) Reversing Alarm Stabilizer Alarm Beacon, Rotating	CONTROLS	STANDARD	OPTIONAL
Pattern Selector (ISO/SAE) Power Steering, Hydrostatic ELECTRICAL Display Screen, Soft Key Display Screen, Touchscreen Product Link Cellular Product Link, Dual Mode (cellular and satellite) Reversing Alarm Stabilizer Alarm Beacon, Rotating	Controls, Mechanical Levers	•	
Power Steering, Hydrostatic ELECTRICAL Display Screen, Soft Key Display Screen, Touchscreen Product Link Cellular Product Link, Dual Mode (cellular and satellite) Reversing Alarm Stabilizer Alarm Beacon, Rotating	Controls, Pilot Hoe Joysticks		•
ELECTRICAL Display Screen, Soft Key Display Screen, Touchscreen Product Link Cellular Product Link, Dual Mode (cellular and satellite) Reversing Alarm Stabilizer Alarm Beacon, Rotating OPTIONAL OPTIONAL	Pattern Selector (ISO/SAE)		•
Display Screen, Soft Key Display Screen, Touchscreen Product Link Cellular Product Link, Dual Mode (cellular and satellite) Reversing Alarm Stabilizer Alarm Beacon, Rotating	Power Steering, Hydrostatic	•	
Display Screen, Touchscreen Product Link Cellular Product Link, Dual Mode (cellular and satellite) Reversing Alarm Stabilizer Alarm Beacon, Rotating	ELECTRICAL	STANDARD	OPTIONAL
Product Link Cellular Product Link, Dual Mode (cellular and satellite) Reversing Alarm Stabilizer Alarm Beacon, Rotating	Display Screen, Soft Key	•	
Product Link, Dual Mode (cellular and satellite) Reversing Alarm Stabilizer Alarm Beacon, Rotating •	Display Screen, Touchscreen		•
(cellular and satellite) Reversing Alarm Stabilizer Alarm Beacon, Rotating •	Product Link Cellular	•	
Stabilizer Alarm Beacon, Rotating •			•
Beacon, Rotating •	Reversing Alarm	•	
	Stabilizer Alarm	•	
Beacon, Strobe •	Beacon, Rotating		•
	Beacon, Strobe		•

HYDRAULICS	STANDARD	OPTIONAL
Variable Displacement Piston Pump	•	
Hydraulic Quick Disconnects		•
Side Shift Lock	•	
Hydraulic Oil Cooler	•	
Hydraulic Lines, One Way		•
Hydraulic Lines, Two Way		•
Loader Kickout, Float	•	
Loader Kickout, Return to Dig	•	
Powered Side Shift		•
Ride Control		•
Continuous Flow		•
Programmable Auxiliary Flow		•
BOOMS, STICKS AND LINKAGES	STANDARD	OPTIONAL
Stick Standard, 4.3 m	•	
•		
Stick Extending, 4.3 m		•
Stick Extending, 4.3 m Hoe Quick Coupler, Mechanical		•
•		•
Hoe Quick Coupler, Mechanical		•
Hoe Quick Coupler, Mechanical Hoe Quick Coupler, Hydraulic	•	•
Hoe Quick Coupler, Mechanical Hoe Quick Coupler, Hydraulic Loader Quick Coupler, Hydraulic	•	•
Hoe Quick Coupler, Mechanical Hoe Quick Coupler, Hydraulic Loader Quick Coupler, Hydraulic Transport Lock, Swing	• • STANDARD	• • • • • • • • • • • • • • • • • • •
Hoe Quick Coupler, Mechanical Hoe Quick Coupler, Hydraulic Loader Quick Coupler, Hydraulic Transport Lock, Swing Transport Lock, Boom	• • STANDARD	• • • • • OPTIONAL
Hoe Quick Coupler, Mechanical Hoe Quick Coupler, Hydraulic Loader Quick Coupler, Hydraulic Transport Lock, Swing Transport Lock, Boom OTHER ATTACHMENTS	• • STANDARD	• • • • • • • • • • • • • • • • • • •
Hoe Quick Coupler, Mechanical Hoe Quick Coupler, Hydraulic Loader Quick Coupler, Hydraulic Transport Lock, Swing Transport Lock, Boom OTHER ATTACHMENTS Counterweight, 115 kg	• • STANDARD	OPTIONAL O
Hoe Quick Coupler, Mechanical Hoe Quick Coupler, Hydraulic Loader Quick Coupler, Hydraulic Transport Lock, Swing Transport Lock, Boom OTHER ATTACHMENTS Counterweight, 115 kg Counterweight, 240 kg	• • STANDARD	OPTIONAL O O O O O O O O O O O O O O O O O O
Hoe Quick Coupler, Mechanical Hoe Quick Coupler, Hydraulic Loader Quick Coupler, Hydraulic Transport Lock, Swing Transport Lock, Boom OTHER ATTACHMENTS Counterweight, 115 kg Counterweight, 240 kg Counterweight, 460 kg	• • STANDARD	OPTIONAL OPTIONAL OPTIONAL OPTIONAL
Hoe Quick Coupler, Mechanical Hoe Quick Coupler, Hydraulic Loader Quick Coupler, Hydraulic Transport Lock, Swing Transport Lock, Boom OTHER ATTACHMENTS Counterweight, 115 kg Counterweight, 240 kg Counterweight, 460 kg Front Fenders	• • • STANDARD	OPTIONAL OPTIONAL OPTIONAL OPTIONAL

Not all features are available in all regions. Please check with your local Cat dealer for specific offering availability in your area.

For additional information, refer to the Technical Specifications brochure available at www.cat.com or your Cat dealer.

For more complete information on Cat products, dealer services and industry solutions, visit us on the web at www.cat.com

 $\ @$ 2022 Caterpillar. All Rights Reserved.

Materials and specifications are subject to change without notice. Featured machines in photos may include additional equipment. See your Cat dealer for available options.

CAT, CATERPILLAR, LET'S DO THE WORK, their respective logos, "Caterpillar Corporate Yellow," the "Power Edge" and Cat "Modern Hex" trade dress as well as corporate and product identity used herein, are trademarks of Caterpillar and may not be used without permission.

AEHQ8338-01 Replaces AEHQ8338 Build Number: 07A (Europe)

